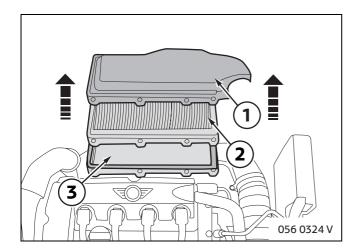
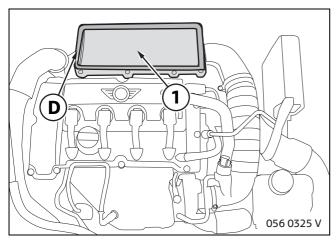
## 4. Installing John Cooper Works Tuning Kit

## 4.2 Installing air filter

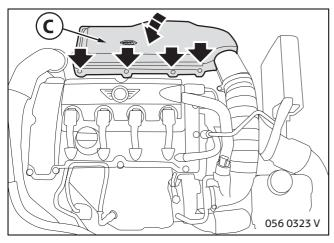


Remove the upper section of air filter housing (1) and remove filter element (2). The bottom section of the air filter housing (3) remains in the vehicle.

The upper section of the air filter housing (1) and filter element (2) are no longer required. ◀



Fit seal **D** on bottom section of air filter housing (1).



Fit air filter **C** on bottom of housing and secure as per TIS No. 13 71 000.

© BMW AG, München 01 29 0 432 243 08/2007 (V/C) 9